Welcome Capital Design Advisory December 5, 2012

MD. Route 5 Traffic Calming & Safety Improvements

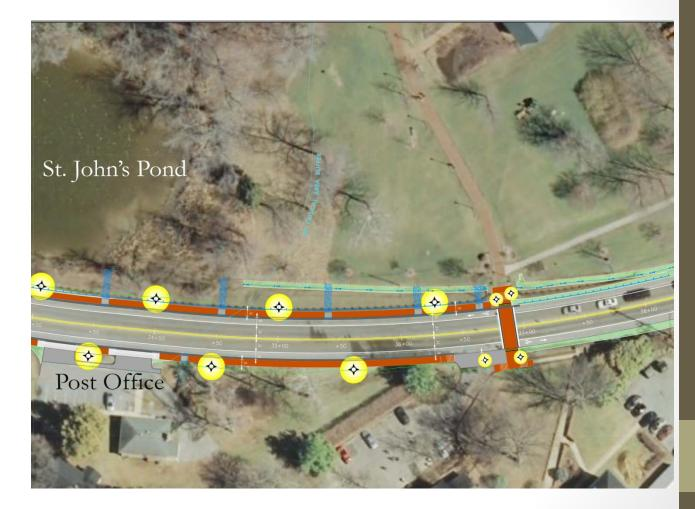
North End of Project

- St John's bridge 28'
- 34' wide pavement
- 11' travel lane
- 5' bike lane
- 1' gutter pan
- 1/3 acre impervious surfacing removed
- Rain garden
- Brick sidewalks
- Brick-look concrete crosswalks
- 18' campus light poles
- Trinity Church Rd intersection re-aligned



Center Section of Project

- Post Office driveway regraded
- Concrete culvert replaced with grass swale



South End of Project

- Pavement narrowing transitions 100' north of Campus Center driveway
- Bike lanes terminate at State House Rd.




Anne Arundel Hall



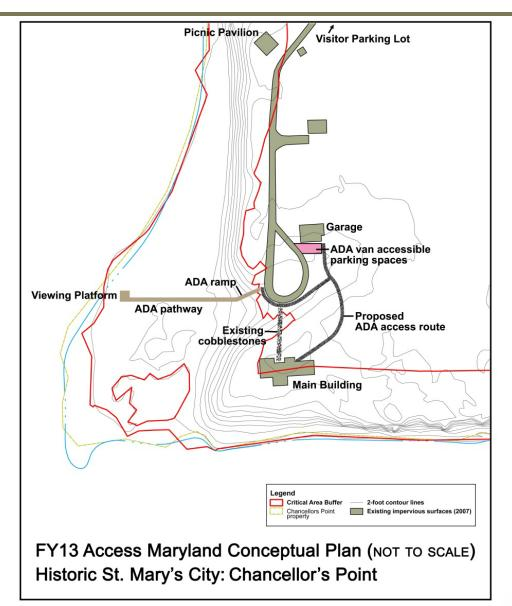
Chancellor's Point at Historic St. Mary's City

- 66 acres on the St. Mary's River
- Nature Center destroyed due to vandalism
- Rehabilitation underway
 - Repair Nature Center
 - Road Reconstruction
 - New ADA paths to Nature Center
 - New ADA access path to shoreline and beach





ADA Accessibility Project



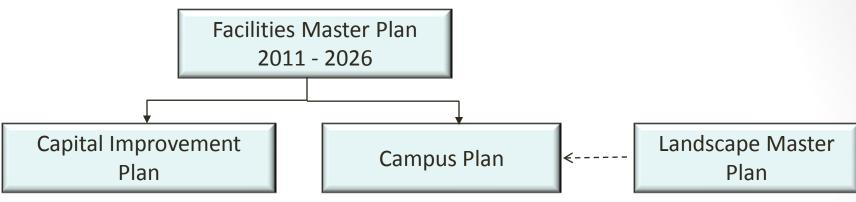
Planned Usage for Chancellor's Point

- College and Public Environmental Programs
 - Leave No Trace classes
 - Nature writing, Aquaculture, Painting classes
 - Field schools
 - Tree Nursery with MD Conservation
- Camping
- Retreats and social functions
- Exhibitions in Nature Center

St. Mary's College of Maryland Facilities Master Plan, 2011-2026

Capital Design Advisory Committee December 5th, 2012

Master Plan Components



- Space Needs
- Utility Infrastructure
- Operations & Financial

- Layout & Framework
- Open Space
- Parking & Circulation
- Planning Principles

- Landscape Guidelines
- Arboretum
- Landscape
 Improvement Plan

Planning Overview

- Phase I: Needs Assessment (spring fall 2012)
- Phase II: Alternatives (winter spring 2013)
 - Building Concepts
 - Land Use and Building Sites
- Phase II: Final Plan (spring 2013)



Campus Needs Assessment

- No Enrollment Growth Projected
- Key Academic Space Needs
 - Instructional Labs and Studio Spaces (Arts and Sciences)
 - Reading, Study Space, and Campus Life
 - Auditorium
- Facility Condition and Functioning
 - Older Buildings
 - Residence Halls
- Landscape
 - Circulation- Safety & Congestion
 - Environmental Stewardship



Campus Needs Assessment

- Key Principles Remain Unchanged
 - Consistent Architectural Language
 - Protection of Historic and Environmental Resources
 - Residential, Walking Campus
- Gathering Feedback

http://www.smcm.edu/facilities/PhaseIMasterPlanningReports.html



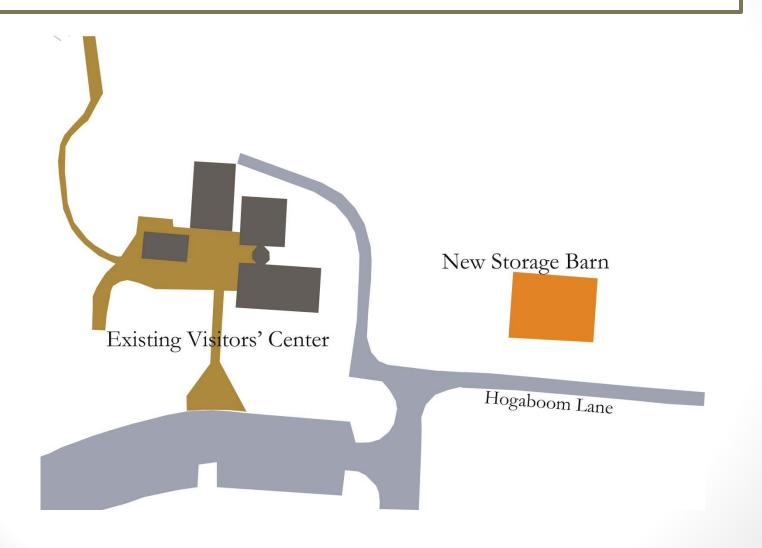
New Storage Barn

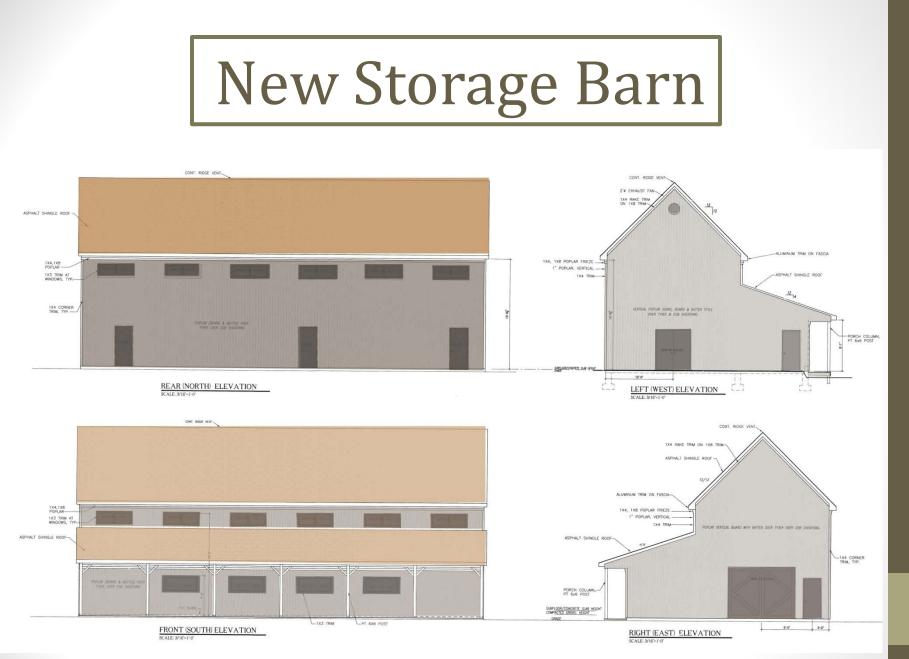
Historic St. Mary's City

The old storage barn burned down in December 2007



New Storage Barn Site Layout





New Storage Barn Facts

- 1,728 square feet
- Oak timber frame structure
- Concrete slab on grade floor
- Exterior poplar board siding with vertical battens
- Architectural cedar-look fiberglass shingle roof
- Interior bathroom facilities
- Infrastructure for future development of the building